PRODUCT DATA

DC Static Centering Unit — Type 1056

DC Static Centering Unit Type 1056 has been designed to work with Brüel & Kjær Modal Exciter Types 4824, 4825, 4826, 4827 and 4828 and matching power amplifiers. Depending upon which of the modal exciters is connected, DC Static Centering Unit serves one of two different purposes: armature suspension and centering, or the application of pre-tensioning force to a tension wire. The instrument can tolerate temperature and supply-line variations while maintaining excellent stability.


USES

- Required electrical pre-tensioning component for Modal Exciter Types 4827 and 4828: provides armature suspension with variable stiffness and correct centering of the armature relative to the exciter's housing and the test structure, thus ensuring 'zero' positioning of the armature
- Optional unit¹ when used with Modal Exciter Types 4824, 4825, 4826: applies an electrical pre-tensioning force to the tension wire between the modal exciter and the input transducer attached to the test structure²

FEATURES

- Potentiometer for continuous adjustment of armature position relative to maximum peak displacement
- Potentiometer for electrical pre-setting of suspension stiffness
- LED indicators signal when the exciter armature is at 'zero' position (± 3 mm), and when there is armature overtravel (above or below the 'zero' position)
- Tension wire pre-tensioning force at 20% (fixed) of force rating of attached modal exciter

2. Traditional push/pull stingers do not require any pre-tensioning.

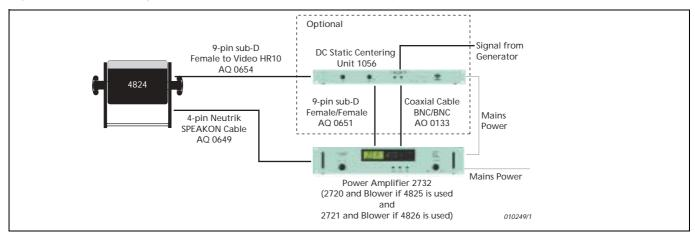


Description

The DC Static Centering Unit detects the exact position of the armature through signals sent from the optical sensor built in Brüel & Kjær Modal Exciter Types 4824, 4825, 4826, 4827 and 4828. The optical sensor, composed of two infrared reflex-type optocouplers, scans the surface of a specially prepared arm that extends from the modal exciter's armature. In this way, the optical sensor can monitor the exact instantaneous position of the armature. The sensory input is then measured, the signal conditioned and sent to the DC Static Centering Unit for processing. The unit alerts you when there is armature overtravel via the front panel's LED indicators.

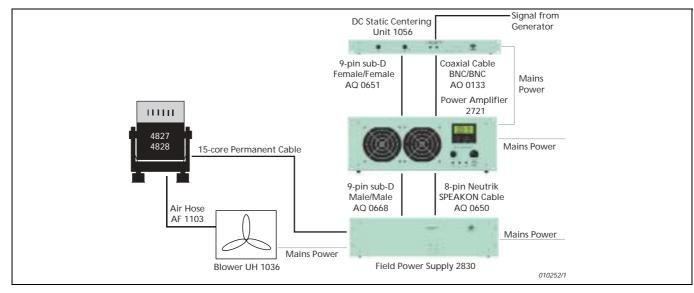
The optical sensor does not require any power supply of its own as the necessary power is supplied from DC Static Centering Unit.

Fig. 1 DC Static Centering Unit setup when used with Modal Exciter Types 4824, 4825 and 4826



^{1.} When Modal Exciter Types 4824, 4825 and 4826 are mounted on top of the bracket arm of Lateral Modal Exciter Stands UA 1607 and UA 1608, it is necessary to use the DC Static Centering Unit for pre-tensioning.

03/03



Specifications - DC Static Centering Unit Type 1056

INPUT SIGNAL

 \pm 15 V (\pm 5%) operating voltage of signal generator

Internal gain $\leq 0 \, dB$

FREQUENCY RANGE

0 Hz to 25 kHz

INPUT IMPEDANCE

>10 k Ω

DC STABILITY

Less than 50 mV drift from 0 V for ±10% variation of mains supply from nominal, and for 10°C to 40°C (50°F to 104°F) variation in ambient temperature

CONTROLS

- Start and Stop Button
- · Continuously variable stiffness control
- · Variable armature position setting peak-to-peak

INDICATOR LAMPS

- . Down, Mid and Up position of armature relative to centre position (±3 mm without calibration)

POWER REQUIREMENTS

Single phase 100 V to 240 V, 50 to 60 Hz Approx. 80 VA at full load Appliance inlet with fuse cartridge at rear

· Error/Ready State

T150 mA slow blow

DIMENSIONS

Height: 1 HE equivalent of 44 mm

Width: 482.6 mm (19 in) with flanges for standard

19-inch rack mounting Depth: 245 mm (9.6 in)

WEIGHT

3.35 kg (7.4 lb)

REAR CONNECTORS

Input: BNC Output: BNC

Optical Sensor: 9-pin Sub D compliance with EMC Directive

compliance with EMC Requirements of

Australia and New Zealand

SAFETY, EMC EMISSION AND EMC IMMUNITY

According to relevant standards: EN 61010-1, IEC 61010-1, UL 3111-1, EC 61000-6-1/2/3/4, EN 61326-1, CISPR22 Class B limits, FCC Rules Part 15. EN 61326-1

TEMPERATURE

According to IEC 60068-2-1 and IEC 60068-2-

Operating Temperature: +5 to +40°C (+41 to + 104° F)

Storage Temperature: -25 to +70°C (-13 to +158°F)

HUMIDITY

According to IEC 60068-2-78: Damp Heat: 90% RH (non-condensing at 40 °C (104 °F))

Non-operating according to IEC 60068-2-6, IEC 60068-2-27 and IEC 60068-2-29

Ordering Information

DC Static Centering Unit Type 1056 Includes the following accessories:

Mains cable Cable, 9-pin Sub-D, female, to AQ 0654 Video HR 10

AQ 0668 Cable with two 9-pin Sub-D plugs, male to male

Cable with two 9-pin Sub-D plugs, AQ 0651 female to female

AO 0133 BNC to BNC cable, length 1 m

Brüel & Kjær reserves the right to change specifications and accessories without notice

